# COVID-19 Hospital Occupancy and Capacity in Montana

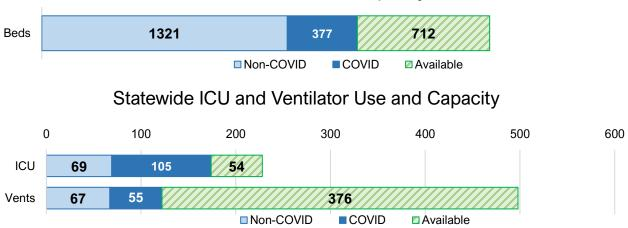
Status Report as of 9/20/2021

This report is updated every Monday

## **Statewide Snapshot**

Beds, ICU, and ventilator availability are important factors to consider during the COVID-19 response. As cases require additional support, hospital resources respond to the increasing demand. Total availability and usage are depicted below, indicating the usage due to COVID-19.

## Statewide Bed Use and Capacity



Hospitals report data on beds, ICU and ventilator capacity daily, among other indicators of readiness and ability to respond to COVID-19 at their local facility. Data is updated throughout the day and summarized by the end of day. Data is subject to change during the day, as demand changes throughout the day.

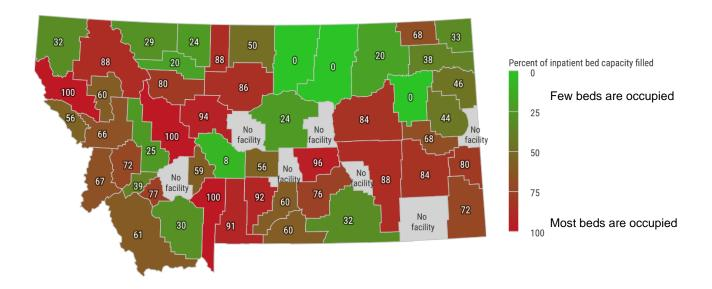
This report is based on the following data from Juvare – EMResource\*: HHS: Adult Hospital Inpatient Beds; HHS: Adult Hospital Inpatient Bed Occupancy; HHS: Adult Hospitalized and COVID Confirmed Positive + HHS: Pediatric Hospitalized and COVID Confirmed Positive; HHS: Adult ICU Beds; HHS: Confirmed COVID in ICU; HHS: Adult ICU Bed Occupancy; HHS: Total Mechanical ventilators; HHS: Mechanical ventilators in use; HHS: Hospitalized and ventilated COVID

There are 10 Prospective Payment System hospitals (PPS), four specialty and 50 Critical Access hospitals (CAH) in Montana. Below is a list of the percentage of hospitals in each category that have limited availability or are near capacity in the two categories: inpatient beds and intensive care units.

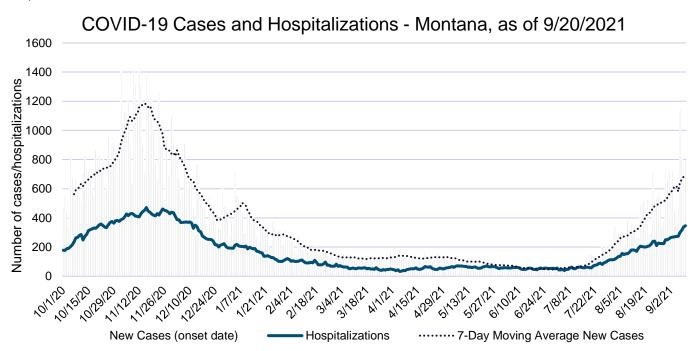
	Limited bed availability or near capacity		Limited ICU availability or near capacity	
PPS Hospital	8 of 10	80%	8 of 10	80%
Specialty Hospital	2 of 4	50%	Not applicable	
Critical Access Hospital	16 of 50	32%	3 of 13	23%

<sup>\*</sup>Please note, data variables in blue have been changed from previous reports.

Bed capacity varies by region and indicates severity of strain on hospital beds as COVID-19 cases increase in different areas of the state. This map displays the percentage of inpatient beds occupied. Green shading indicates more beds are open, red shading indicates nearing capacity. A list of facilities by county can be found at the end of this report.



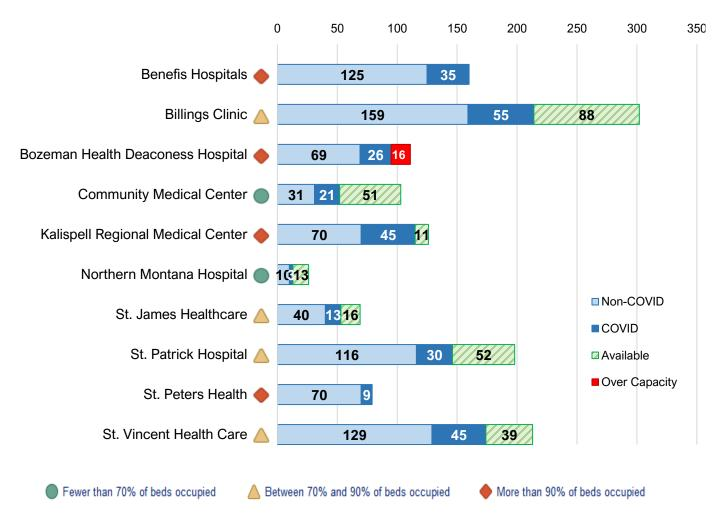
COVID-19 hospitalizations change over time. As reports of new COVID-19 cases increase, the demand on hospital beds increases as well. The changes over time illustrate occupancy in relation to past caseloads and hospital occupancy by COVID-19 patients. The figure represents the trend in hospitalizations (blue solid line) and daily new case reports over a 7-day moving average (grey dashed line).



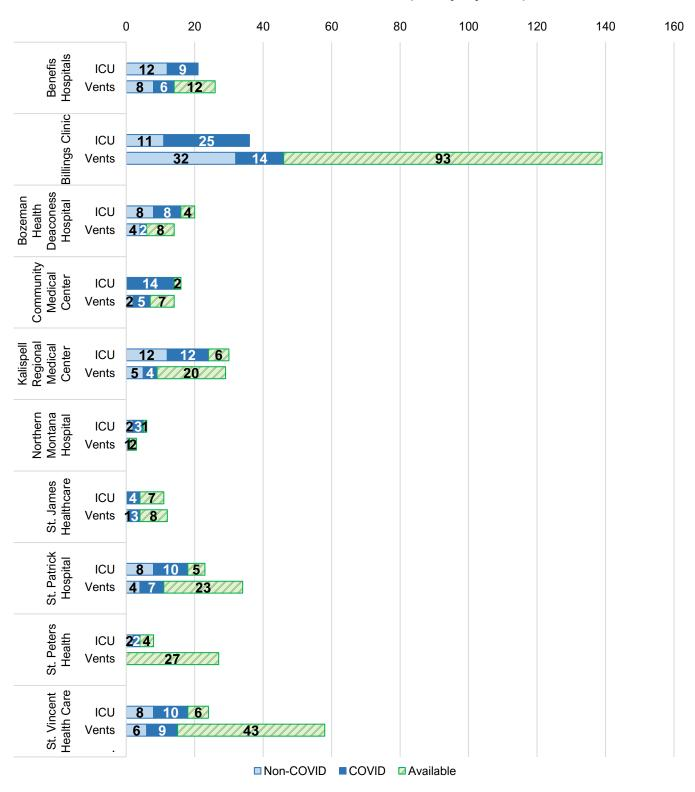
# **Large Hospitals**

Inpatient bed capacity and availability is listed below. Hospitals are listed by type, beginning with Prospective Payment System (PPS) hospitals, followed by specialty hospitals and Critical Access hospitals (CAH).

#### **Bed** Use and Capacity by Hospital

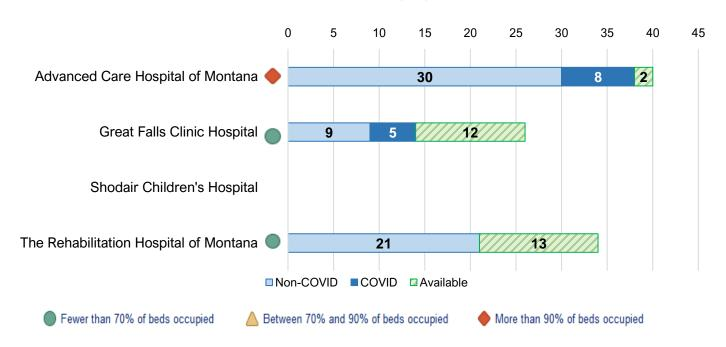


### ICU and Ventilator Use and Capacity by Hospital

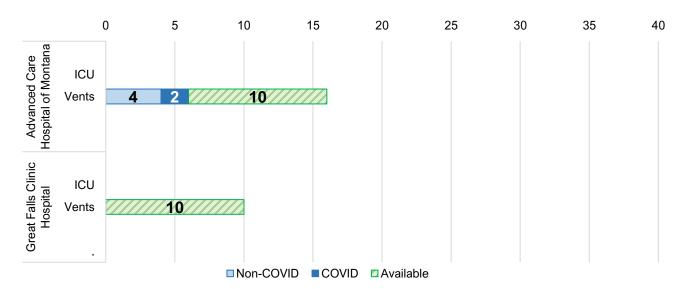


# **Specialty Hospitals**

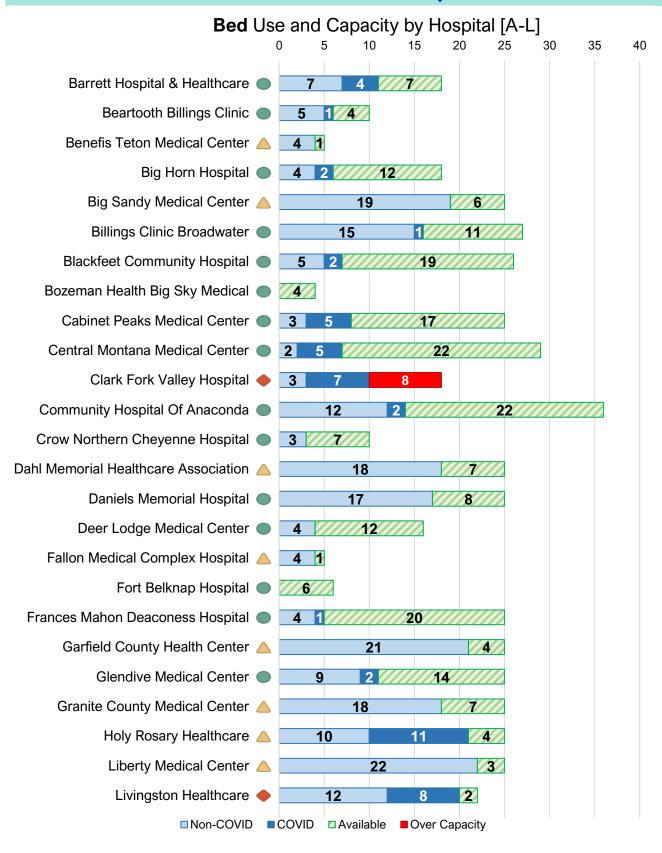
### **Bed** Use and Capacity by Hospital

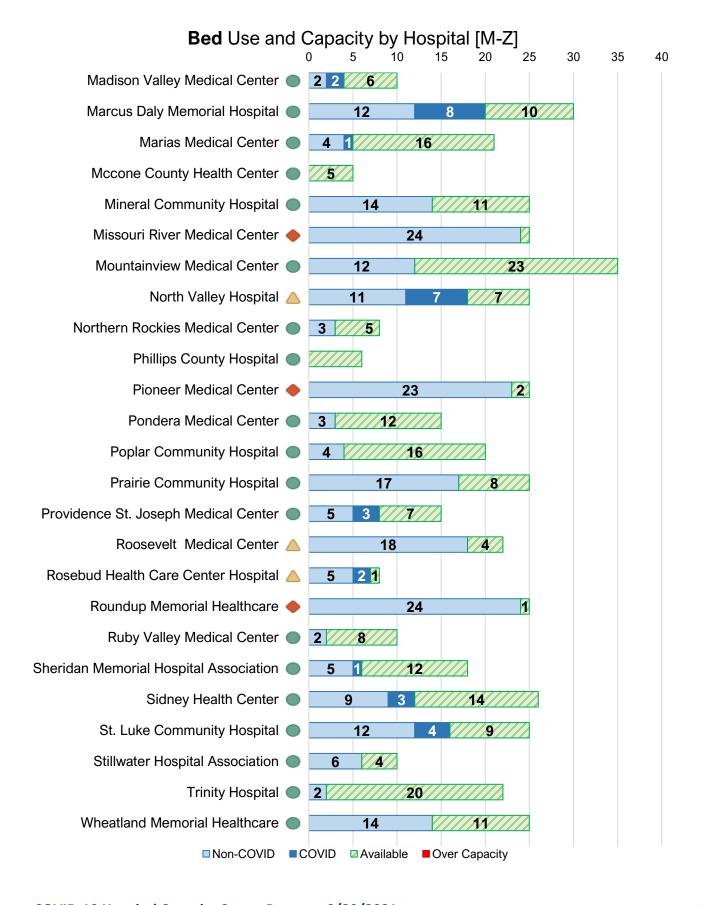


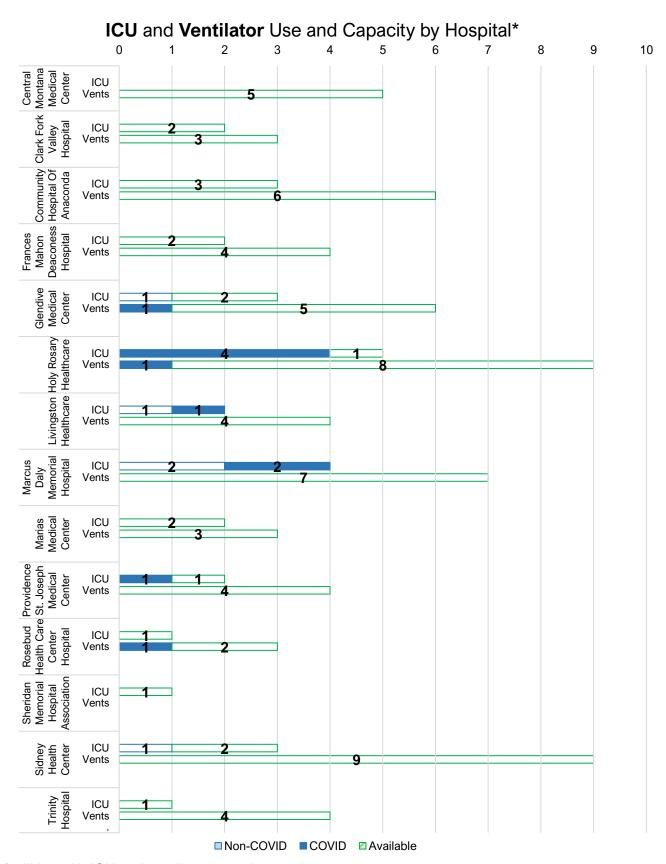
## ICU and Ventilator Use and Capacity by Hospital



# **Critical Access Hospitals**







<sup>\*</sup>Only facilities with ICU and ventilator capacity are shown.

## List of facilities by county

Beaverhead	Barrett Hospital & Healthcare		
Big Horn	Big Horn Hospital		
	Crow Northern Cheyenne Hospital		
Blaine	Fort Belknap Hospital		
Broadwater	Billings Clinic Broadwater		
Carbon	Beartooth Billings Clinic		
Carter	Dahl Memorial Healthcare Association		
Cascade	Benefis Hospitals		
	Great Falls Clinic Hospital		
Chouteau	Big Sandy Medical Center		
	Missouri River Medical Center		
Custer	Holy Rosary Healthcare		
Daniels	Daniels Memorial Hospital		
Dawson	Glendive Medical Center		
Deer Lodge	Community Hospital Of Anaconda		
Fallon	Fallon Medical Complex Hospital		
Fergus	Central Montana Medical Center		
Flathead	Kalispell Regional Health		
	North Valley Hospital		
Gallatin	Bozeman Health Big Sky Medical		
	Bozeman Health Deaconess Hospital		
Garfield	Garfield County Health Center		
Glacier	Blackfeet Community Hospital		
	Northern Rockies Medical Center		
Granite	Granite County Medical Center		
Hill	Northern Montana Hospital		
Lake	Providence St. Joseph Medical Center		
	St. Luke Community Hospital		
Lewis and Clark	Shodair Children's Hospital		
	St. Peters Health		
Liberty	Liberty Medical Center		
Lincoln	Cabinet Peaks Medical Center		
Madison	Madison Valley Medical Center		
	Ruby Valley Medical Center		
McCone	Mccone County Health Center		
Meagher	Mountainview Medical Center		
Mineral	Mineral Community Hospital		
Missoula	Community Medical Center		
	St. Patrick Hospital		
Musselshell	Roundup Memorial Healthcare		

Park	Livingston Healthcare		
Phillips	Phillips County Hospital		
Pondera	Pondera Medical Center		
Powell	Deer Lodge Medical Center		
Prairie	Prairie Community Hospital		
Ravalli	Marcus Daly Memorial Hospital		
Richland	Sidney Health Center		
Roosevelt	Poplar Community Hospital		
	Roosevelt Medical Center		
	Trinity Hospital		
Rosebud	Rosebud Health Care Center Hospital		
Sanders	Clark Fork Valley Hospital		
Sheridan	Sheridan Memorial Hospital Association		
Silver Bow	St. James Healthcare		
Stillwater	Stillwater Hospital Association		
Sweet Grass	Pioneer Medical Center		
Teton	Benefis Teton Medical Center		
Toole	Marias Medical Center		
Valley	Frances Mahon Deaconess Hospital		
Wheatland	Wheatland Memorial Healthcare		
Yellowstone	Advanced Care Hospital of Montana		
	Billings Clinic		
	St. Vincent Health Care		
	The Rehabilitation Hospital of Montana		
	-		