



REMINDER/RECALL Tools

imMTrax User Training

Montana Immunization Program

Last revised 5/2020



Housekeeping Items

All participants are muted upon entering the presentation. Please do not put the line on hold.

To ask a question:

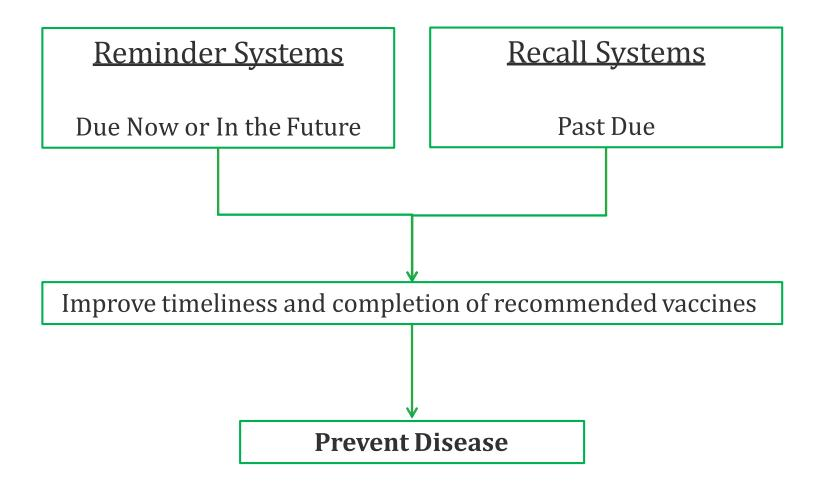
1. Send the host a message through the "Chat" function.



Webinar Objectives:

- Define reminder and recall terms
- Discuss required conditions for reminder/recall output
- Discuss on-demand reminder/recall workflow
- Discuss reminder/recall scheduling workflow
- Discuss creating reminder/recall templates
- Discuss manage cohorts
- Demos of reminder/recall workflows

Reminder and Recall




Reminder and Recall Functions

An imMTrax tool allowing the user* to generate a series of reminder and recall notices, including:

- Immunization Reminder/Overdue Letters and Cards
- Mailing Labels
- Client Lists
- **❖** More!



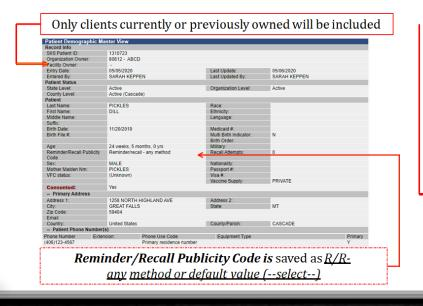


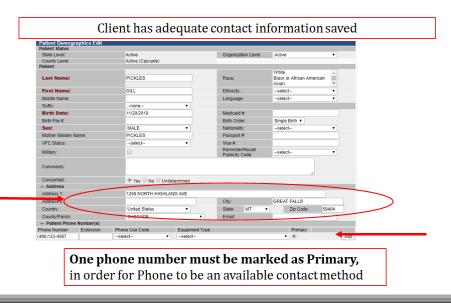


^{*} Read Only with Consent imMTrax users do not have access to Reminder/Recall functions

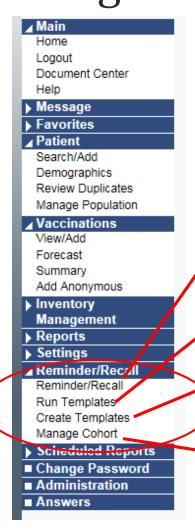
Required Conditions

- O Client imMTrax consent is Yes
- O Client is owned by your facility (run by ownership) or Client has been owned by your site (run by service)
- O Reminder/Recall Publicity Code saved as default value (--select--) or Reminder/Recall-any method
- *One phone number must be marked as Primary, in order for Phone to be an available contact method





Reminder and Recall Functions: Navigating Options



Reminder/Recall- choose parameters to generate new client or mailing lists

Run Templates- generate reminder/recall based on saved template

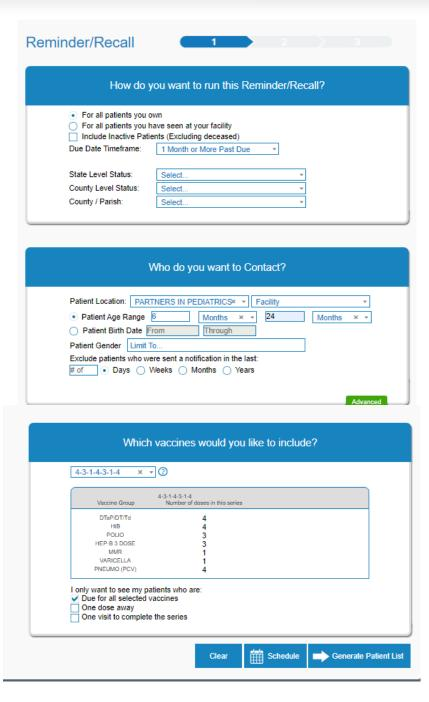
Create Templates- create templates to save and run on-demand

Manage Cohort- generate reminder/recall based on saved cohort/parameters

How?

Who?

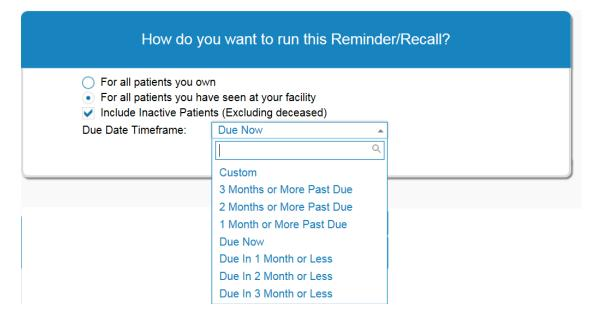
Which?



Reminder and Recall Functions: Selecting Parameters

Choose how you want to run this Reminder/Recall?

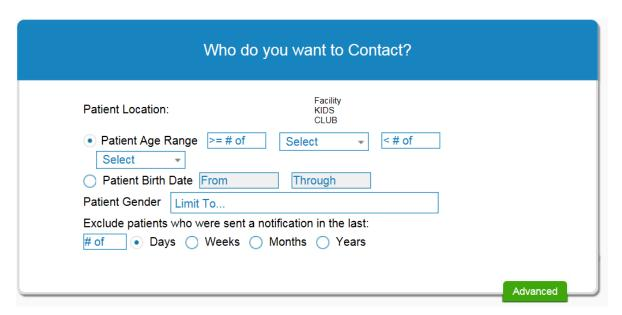
- For all patients you own (by ownership)
- O For all patients you have seen at your facility (by service)
- Include Inactive Patients (patient status=inactive)
- O Due Date Timeframe



Reminder and Recall Functions: Selecting Parameters

Choose who you want to contact?

- Patient age range or patient birth date
- O Limit patient gender
- © Exclude patients who were sent a notification in last?



Reminder and Recall Functions, Selecting Parameters

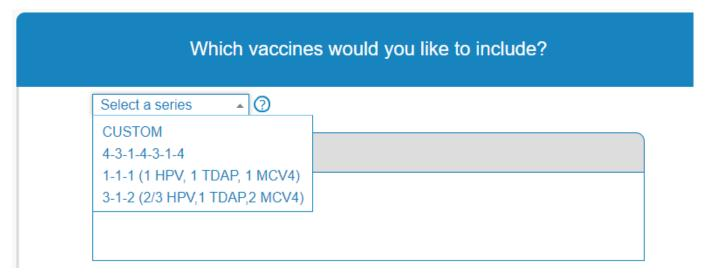
Choose which vaccines you would like to include?

0 4-3-1-4-3-1-

1-1-1- (1 HPV, 1 TDAP, 1 MCV4)

3-2-1 (2/3 HPV, 2 MCV4, 1 TDAP)

O Custom



Reminder and Recall Functions

Selecting Parameters

Choose which patients to see:

- O*Due for all selected vaccines
- One dose away
- One visit to complete the series

I only want to see my patients who are:

✓ Due for all selected vaccines

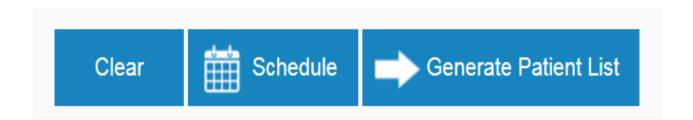
One dose away

One visit to complete the series

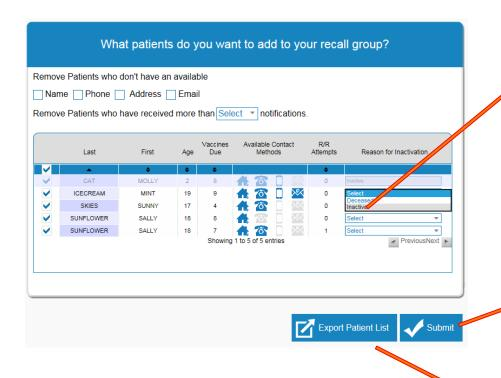
*Recommend to keep as the default value of due for all select vaccines

Reminder and Recall Functions: Selecting Parameters

- O Clear choices- clear parameters
- O Schedule- run later
- O Generate Patient List- run now



Reminder and Recall Functions: Generate Patient List

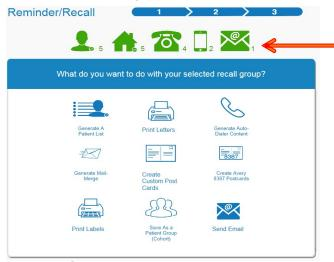


Reason for Inactivation- user can change patient status to inactive (will not change ownership). Patient will be removed from patient list if Include Inactive Patients was not checked.

Submit- advance to available output options (letter, postcard, etc.)

Export Patient List- generate patient list based on parameters (excel file)

Reminder and Recall Functions: Submit, Available Output Options



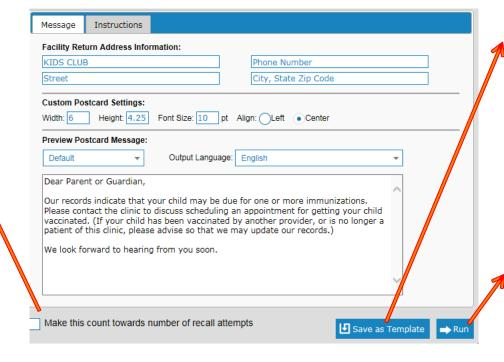
imMTrax provides available contact methods based on information available in patient records.

- a. Generate a Patient List: Pulls a list of patients, contact information, and due or overdue vaccines.
- **b. Print Letters:** Produces a letter with each patient's name at the top.
- c. Generate Auto-Dialer Content: Produces a text file you can copy into excel and upload into an auto-dialer system.
- d. Generate Mail-Merge: Produces a file you can use with any mail merge program.
- e. Create Custom Post Cards: Creates a postcard size image and message that can be edited.
- f. Create Avery 8387 Post Cards: Produces a file to print on Avery 8387 postcards.
- **g. Print Labels:** Produces a file to print on Avery 5160 mailing labels.
- h. Save as a Patient Group (Cohort): Save your patient group to reminder/recall later.
- i. **Send Email:** Send a standard or custom email message to any patients with email addresses in the IIS.

Reminder and Recall Functions: Submit, Available Output Options

Select an output option. Instructions will display, some output options will also display a Message tab.

Make this count towards number of recall attempts- if checked, this will increase the Recall Attempts field in patient demographic field by 1

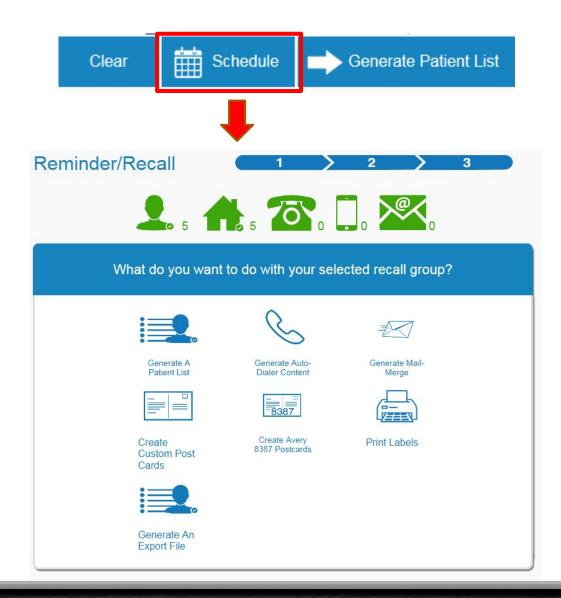


Save As Template-

save your reminder/recall parameters. Access this template under Run Templates.

Run- generate selected output option.

Reminder/Recall Tools: Schedule



Select which output option you would like to schedule

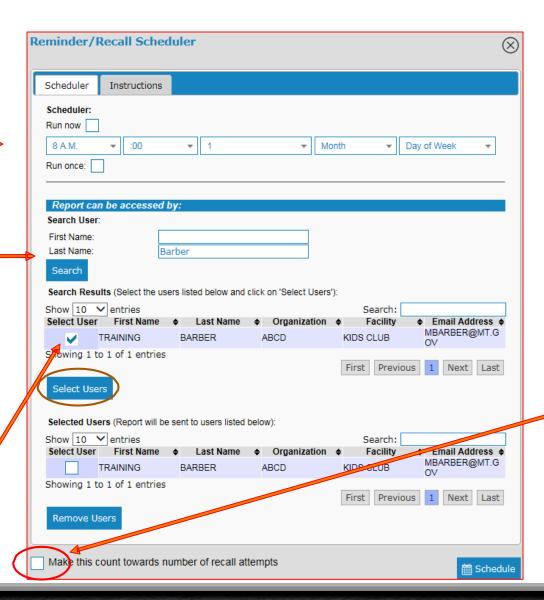
Reminder/Recall Tools: Schedule

Select when to run this reminder/recall

Search and select using last name which user can access this reminder/recall

(you have to search and select yourself)

Check box next to user name and click Select User



Option to check make this count towards number of recall attempts

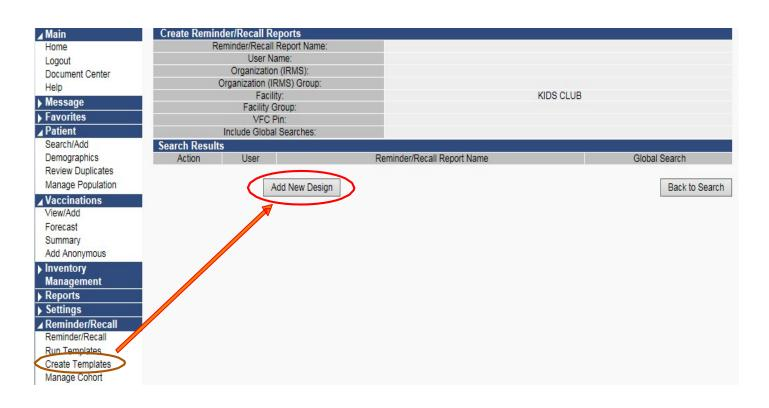
Reminder/Recall Tools: Schedule

Select Schedule



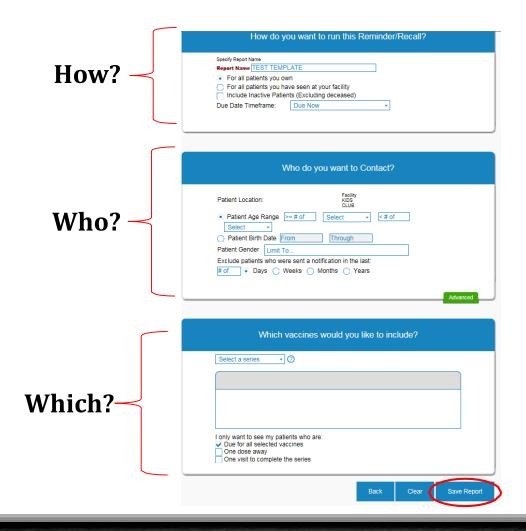
R/R Tools: Create Template

Select Create Templates →**Add New Design.**

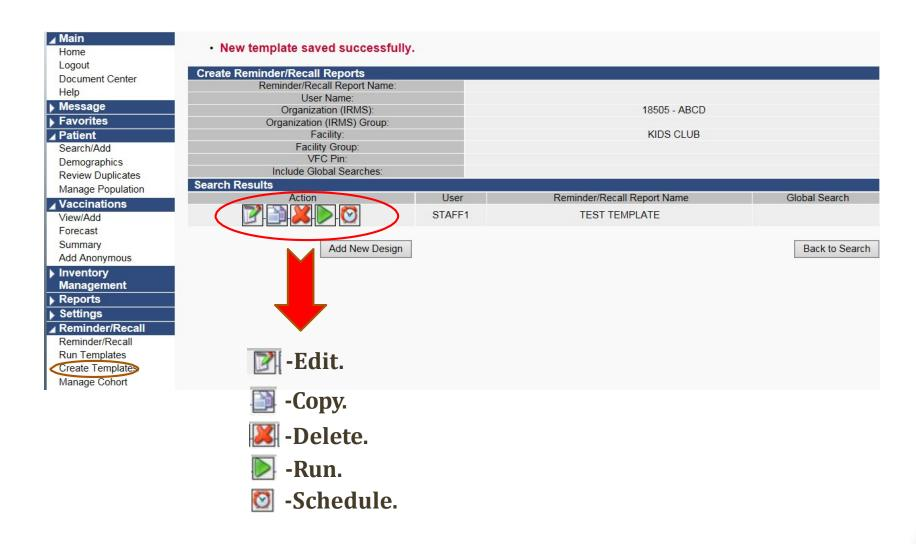


R/R Tools: Create Template

Enter Report Name → Select Parameters → Save Report



R/R Tools: Review Template

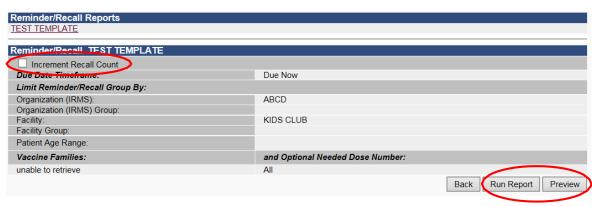


R/R Tools: Run Template

Select Run Templates→**Select template.**



Option to Select Preview and check Increment Recall Count.

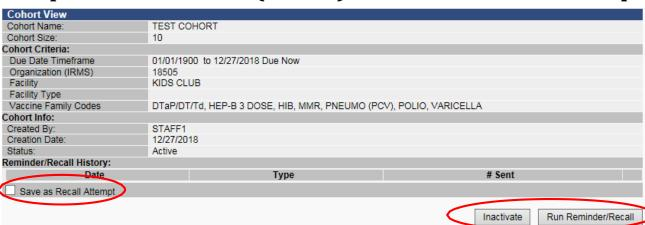


Manage Cohort

Select Manage Cohort→**Select Search** →**Select cohort.**



Option to Inactivate (cohort) and Save as Recall Attempt.



Reminder/Recall Success Report

Reminder/Recall Success Report												
Limit Report By:							_					
✓ Attempt Date Range	From:	05/01/202	0	Throug	h: 05/18/	2020						
O Patient Age	From:		sele	ect ▼	Through:		sel	ect ▼				
Patient Birth Date	From:			Throug	h:							
Do Not Limit												
☐ District/Region												
Patient County	select ▼											
☐ ZIP Code												
Organization	ABCE							▼				
O Do Not Limit												
Facility	TRAIN	NING CLINI	IC ▼									
O Do Not Limit												
☐ VFC PIN	sele	ct ▼										
								Limit Du Co	bort	Dook	Dooot	Create Banart
								Limit By Co	non	Back	Reset	Create Report

Montana Department of Health
and Human Services
and Human Safety Division
Public Health and Safety Division
Immunization Program

Questions?

Sarah R. Keppen, RHIA IIS Training and Support (406) 444-9539 sarah.keppen@mt.gov

Thank you for attending!